## Facilities Management

FM Key Performance Indicators



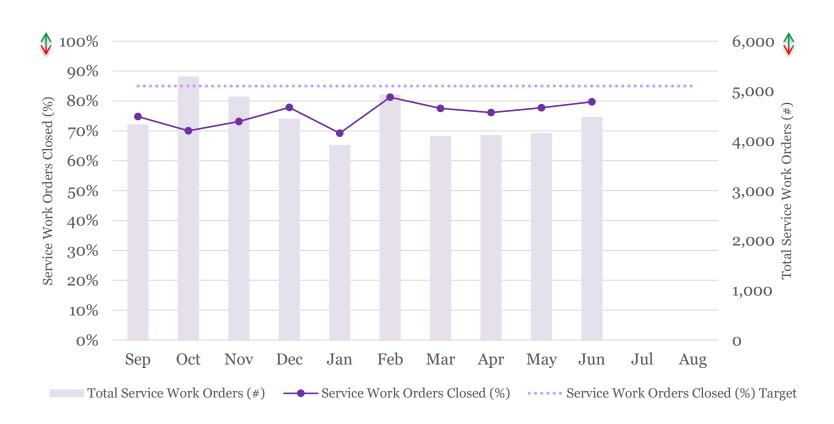
#### Facilities Management Key Volume Indicators

Key Volume	FM	Change	Evanston	Chicago	
Full Time Equivalent (FTE)	353	+5	286	67	
Acres	296	0	281	15	
Buildings	222	0	206	16	
Square Feet	14.7M	o.oM	10.5M	4.2M	
Number of Open Projects	71	0	56	15	
Design	28	0	19	9	
Construction	19	0	16	3	
Punchlist	8	0	8	0	
Closeout	16	0	13	3	
Value of Open Projects	\$2.4B	\$o.oB	\$1.8B	\$0.6B	
Design	\$0.6B	\$o.oB	\$0.5B	\$0.1B	
Construction	\$1.2B	\$o.oB	\$0.7B	\$0.5B	
Punchlist	\$0.4B	\$o.oB	\$369.8M	\$o.oM	
Closeout	\$0.2B	\$o.oB	\$187.8M	\$18.3M	
Work Orders Per Reporting Month	6,344	-1.4%	4,693	1,651	
Work Orders Per Rolling 12 Months	73,163	-0.2%	55,030	18,133	
Operations and Maintenance	\$57M	0	\$41M	\$16M	

#### **Key Performance Indicators**

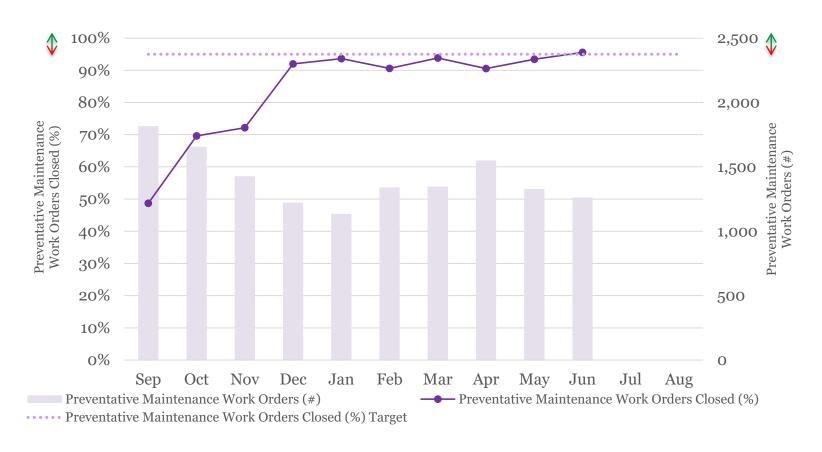
Slide #	KPI Description	Annual Goal	Jun-17 Goal	Actual	Trend
3	SD1. Service Request Closure	85%	85%	<b>80%</b>	<b>2</b> %
4	SD2. Preventative Maintenance Closure	95%	95%	<b>9</b> 6%	<b>3</b> %
5	SD3. Rework	<10%	<10%	<b>10%</b>	<b>⊗</b> 2%
6	SD4. Proactivity: FM-Identified Work Orders	25%	25%	<b>30%</b>	0%
7	LO1. Common Space Program	5%	2.3%	<b>1.3</b> %	0.0%
8	LO2. Facilities Connect Implementation	100%	40%	<b>0</b> 32%	<b>%</b>
9	LO3. Engagement: Sustainability Outreach	12%	1%	<b>₿</b> -6%	0%
10	CE1. Energy Use Intensity (kBtu/SF)	-5%	-5%	<b>2</b> -4.0%	<b>2</b> %
11	CE2. Recordable Injury Incident Rate	5.60	5.83	<b>3.78</b>	0.32
12	CE3. Injury-Related Lost Workday Rate	2.70	2.70	<b>1.72</b>	<b>0.20</b>
13	CE4. Waste Diversion Rate	38%	38%	<b>0</b> 37%	<b>⊗</b> -7%
14	CE <sub>5</sub> . Overtime	10%	12%	<b>12%</b>	<b>⊗</b> 1%
15	CE6. Minority, Female and Local Business Enterprise Use	15%	15%	<b>◎</b> 7%	<b>2</b> 1%
16	CE7. Evanston Resident Employment	5%	5%	<b>②</b> 2%	0%
17	F1. Capital Project Cash Flow Execution	+/-2%	+/-2%	<b>0</b> -3%	<b>2</b> %
18	F2. Operating Budget Execution	+/-1%	+/-1%	<b>⊗</b> -5%	<b>⊗</b> -6%
19	F3. Utility Commodity Budget Execution	+/-5%	+/-5%	<b>0</b> %	0%

#### SD1. Service Request Closure



- KPI goal is to close 85% of service work orders within 30 days (excluding project-related work orders)
- f(staffing, contracted services, seasonal work order volume variations, closeout procedures, service provider productivity, parts/material availability, accessibility of work areas/equipment)
- Initiatives: increase functionality of mobile technology; plan and schedule work order assignments including estimator and kitter functions; adjust staffing levels to reflect workload; increase service provider productivity rates
- FM Leader: James McKinney and Nadia Jackson

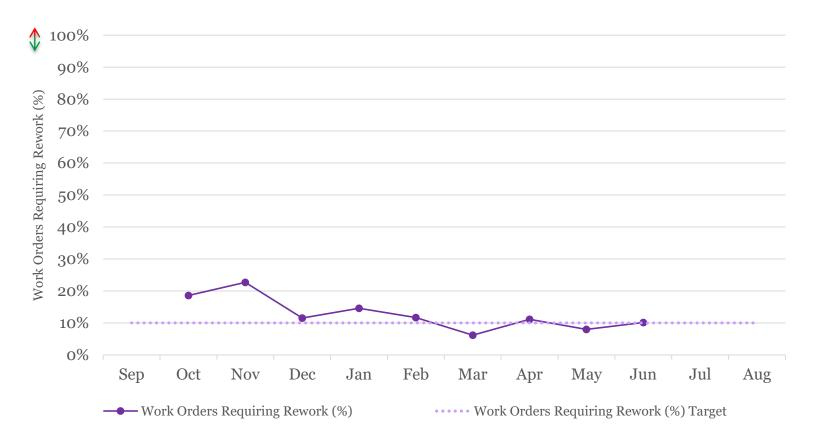
#### SD2. Preventative Maintenance Closure



- KPI goal is to close 95% of Preventative Maintenance work orders within 30 days
- f(staffing, contracted services, seasonal work order volume variations, closeout procedures, service provider productivity)
- Initiatives: plan and schedule preventative maintenance work assignments; revise task instructions; optimize recurring task frequencies; expand equipment inventory; adjust staffing levels to reflect workload

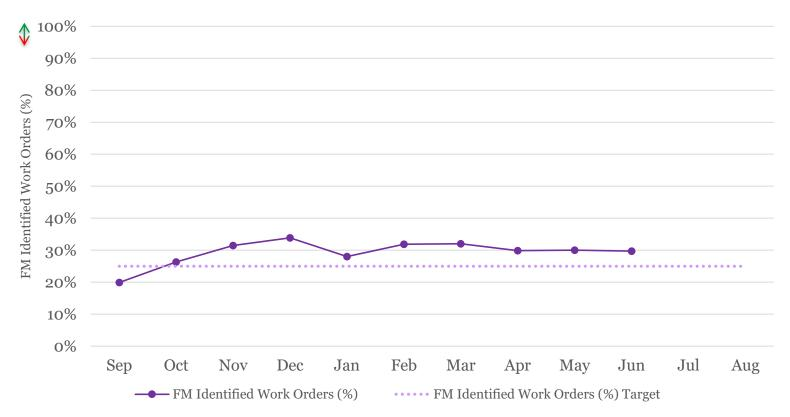
FM Leader: James McKinney and Nadia Jackson

#### SD3. Rework



- KPI goal is to have fewer than 10% of inspected Preventative Maintenance, Corrective Maintenance and Service Call work orders require corrective rework
- f(staffing, quality of work performed, clarity of task instructions)
- Initiatives: decrease volume of contracted services; revise task instructions; institute a quality control and quality assurance program; expand service provider training programs; increase functionality of mobile technology
- FM Leader: James McKinney and Nadia Jackson

# SD4. Proactivity: FM-Identified Work Orders

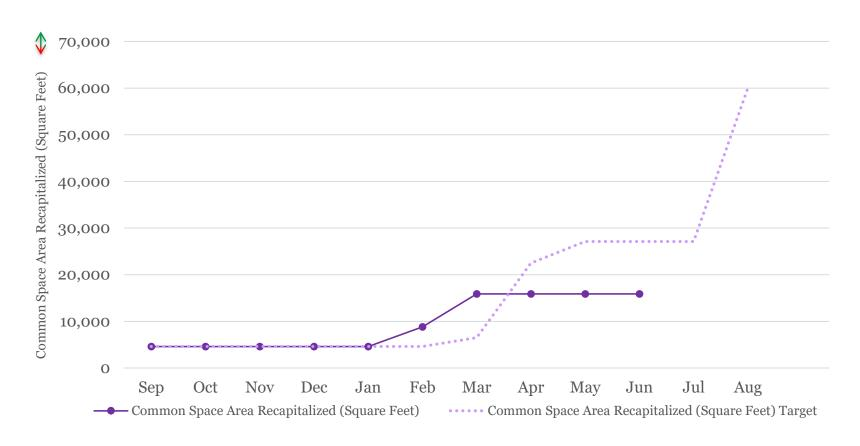


- KPI goal is that at least 25% of corrective work orders are identified by Facilities Management Staff, as a measure of proactivity
- f(staffing, functionality of mobile technology, training)
- Initiatives: expand commissioning and preventative maintenance programs; institute quality assurance and quality control programs; increase functionality of mobile technology; implement a zone service model

FM Leader: James McKinney and Nadia Jackson

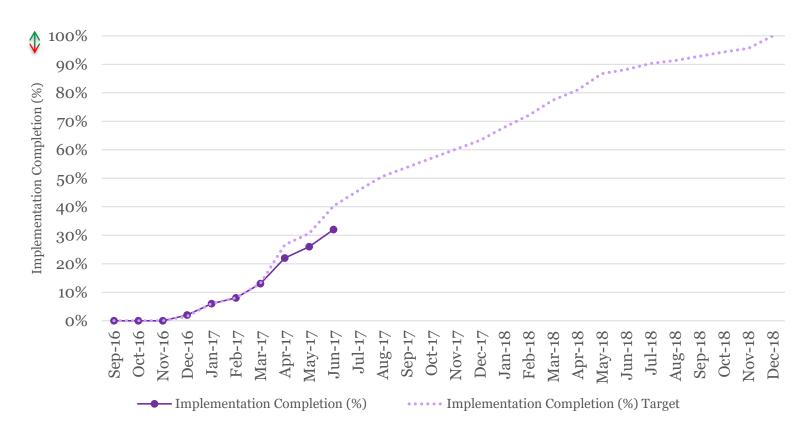
6

#### LO1. Common Space Program



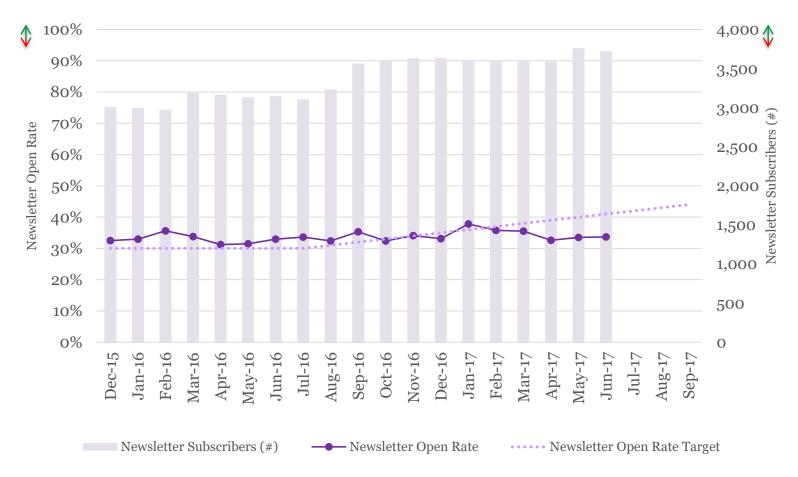
- KPI goal is to recapitalize 5% of common spaces per year, which represents 55,000 square feet in FY17
- f(funding availability, project staffing, efficient decision making, accessibility to work areas)
- Initiatives: recapitalization of campus spaces
- FM Leader: Carrie West

#### LO2. Facilities Connect Implementation



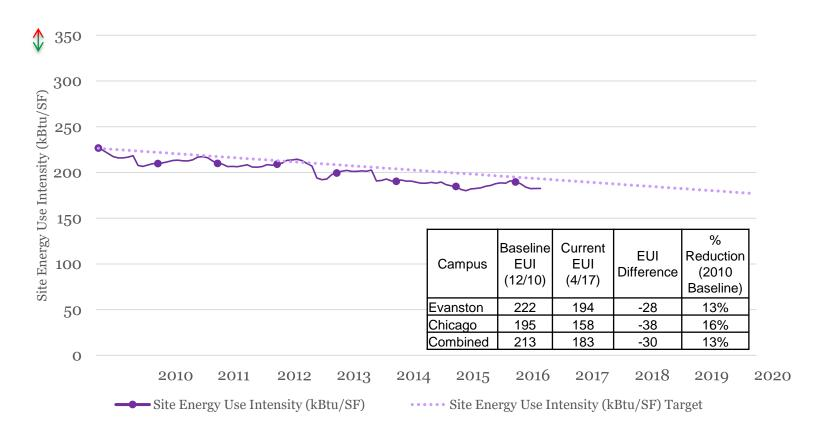
- KPI goal is to complete 100% of project milestones
- f(stakeholder engagement, staffing, business process, IT capabilities, communication, effective decision making)
- Initiatives: implement new integrated workplace management software; develop and implement process improvement; utilize effective project management methodology
- FM Leader: Liz Schaps

#### LO3. Engagement: Sustainability Outreach



- KPI goal is to increase newsletter open rate by 12% annually (1% per month), as a measure of content quality (perceived newsletter quality and value to subscribers, readers interest)
- Initiatives: actively promote newsletter; assess readers interest; increase relevance to readers
- FM Leader: Kathia Benitez

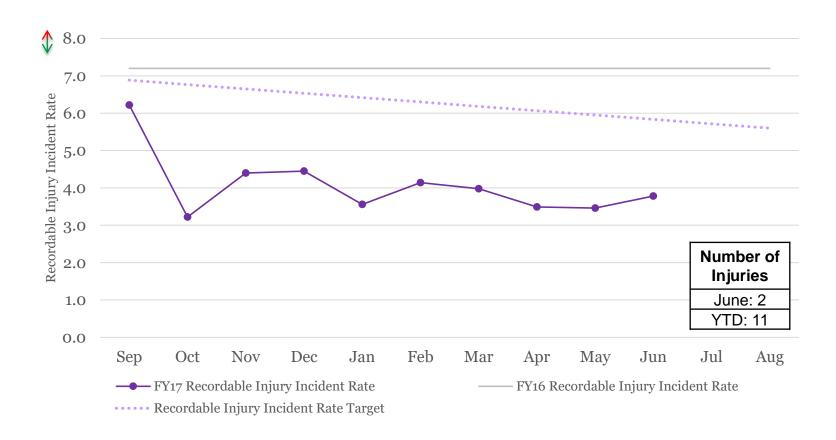
#### CE1. Energy Use Intensity



- KPI goal is to reduce the energy use intensity (EUI) by 20% by 2020
- f(occupant behavior, design, construction, technology, operations, weather)
- Initiatives: engage occupants; formalize design specifications; perform retro-commissioning; physically audit space for improvement

FM Leader: Kathia Benitez

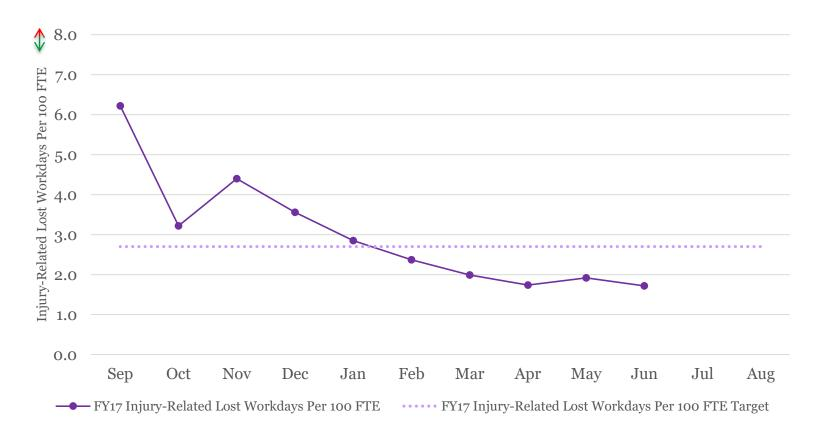
#### CE2. Recordable Injury Incident Rate



- KPI goal is to reduce OSHA Recordable Injury Incident Rate by 20% from prior year rate of 7.0 to 5.6
- f(equipment, training, behavior, personal protective equipment use)
- Initiatives: inspect equipment and environment; manage personal protective equipment inventory; track personal protective equipment use; train staff; enact monthly safety talks

FM Leader: Steve Kindrick

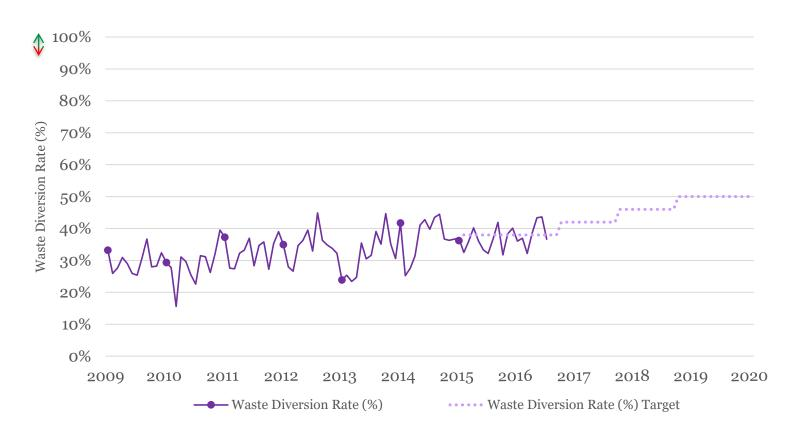
#### CE3. Injury-Related Lost Workday Rate



- KPI goal is to achieve an injury-related lost workday rate of less than 2.7 lost workdays (days away, restricted, or transferred) per 100 full time employees
- f(equipment, training, behavior, personal protective equipment use)
- Initiatives: inspect equipment and environment; manage personal protective equipment inventory; track personal protective equipment use; train staff; enact monthly safety talks

FM Leader: Steve Kindrick

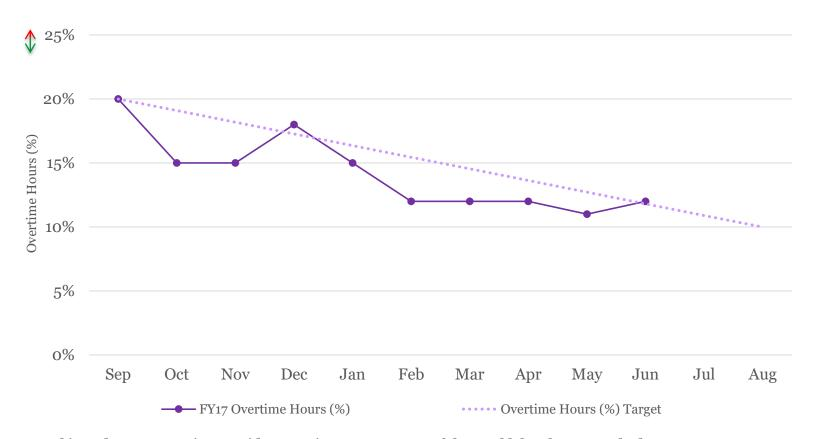
#### CE4. Waste Diversion Rate



- KPI goal is a 50% diversion rate by 2020 over 2009 baseline (2% increase in 2017)
- f(occupant behavior purchasing, reuse, recycling, diversion, market availability of diversion services)
- Initiatives: audit waste; promote landfill diversion via new resource conversation working group, identify new landfill diversion opportunities; train occupants on recycling

FM Leader: Kathia Benitez

#### CE<sub>5</sub>. Overtime



- KPI goal is to decrease service provider overtime rates to 10% of the total labor hours worked
- f(staffing, contracted services, service provider productivity, planning and scheduling of work, accessibility of work areas/equipment, emergency work, off hours project and special event support)
- Initiatives: adjust staffing levels to reflect workload levels; supplement staff levels through temporary staff hires and contracted services; increase service provider productivity; plan and schedule work order assignments; adjust shift schedules to improve campus coverage

FM Leader: Steve Kindrick

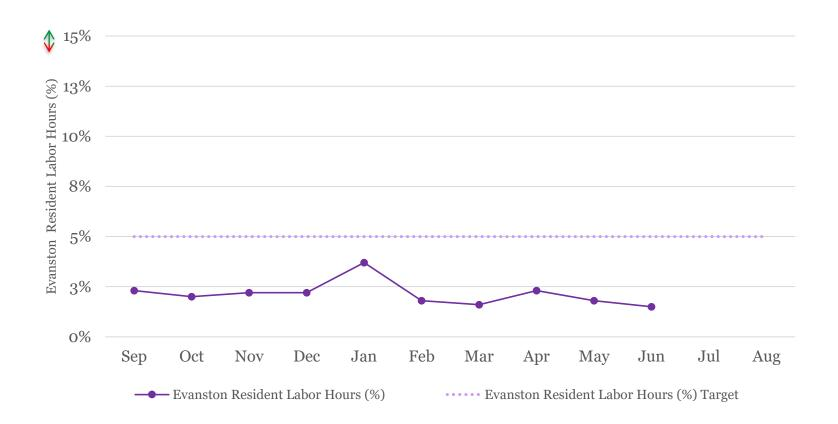
### CE6. Minority, Female and Local Business Enterprise Use



- KPI goal is to increase Minority, Female and Local Business Enterprise work on campus to 15% of contracts awarded on projects over \$25,000
- f(contract, bid, qualifying vendor availability in marketplace)
- Initiatives: implement new software system; train and educate Project Managers & Contractors; collaborate with Director of Diversity; explore marketplace for new vendors to engage

FM Leader: Liz Schaps

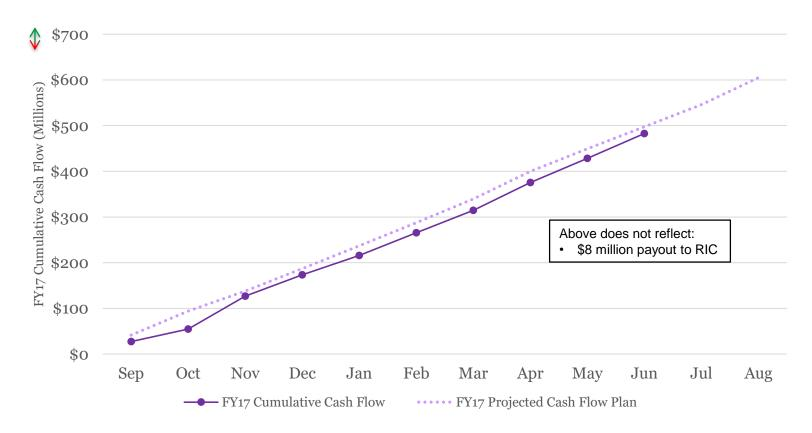
#### CE7. Evanston Resident Employment



- KPI goal is 5% of total construction labor hours on qualifying campus projects greater than \$1,000,000
- f(project qualification, labor market, demand for labor hours, City of Evanston partnership, qualifying Contractor participation)
- Initiatives: implement new software system; train and educate Project Managers & Contractors; collaborate with Director of Diversity

FM Leader: Liz Schaps

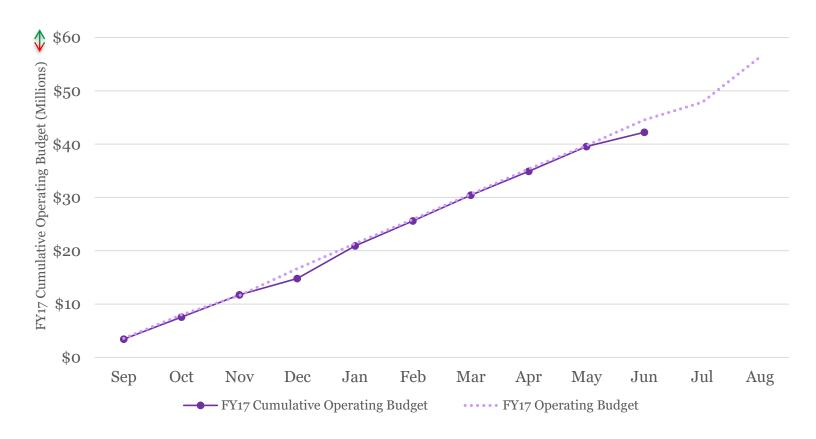
#### F1. Capital Project Cash Flow Execution



- KPI goal is to spend capital at a rate of +/-2% of committed capital cash flow plan
- f(timely contractor invoicing, unforeseen project conditions, accurate budgeting, scope changes, weather, institutional prioritization, accessibility to work areas/equipment)
- Initiatives: develop and implement process improvement; improve accuracy of cash flow plan; drive timely contractor invoicing; improve reporting; establish and execute project manager cash flow plan

FM Leader: Liz Schaps

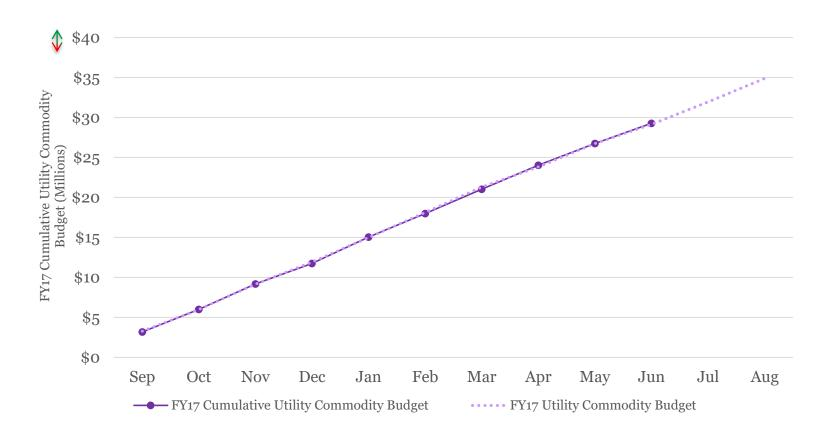
#### F2. Operating Budget Execution



- KPI goal is to spend operating expenses at a rate of +/- 1% of budget
- f(accurate budgeting, labor rates, material costs, campus growth, unanticipated repairs; accessibility to work areas/equipment)
- Initiatives: develop and implement process improvement; improve reporting; adhere to preventative maintenance plan; manage overtime expenses

FM Leader: Liz Schaps

#### F3. Utility Commodity Budget Execution



- KPI goal is to manage utility commodity expenses at a rate of +/- 5% of budget
- f(accurate budgeting, utility commodity costs, campus growth, usage)
- Initiatives: adhere to sourcing strategy; improve reporting
- FM Leader: Liz Schaps